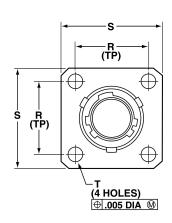
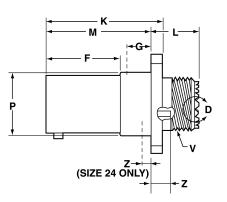
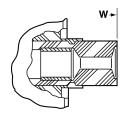
## **SJTP00RT – crimp** wall mounting receptacle (back panel mounting)





\*SJTP00RT-XX-XXX



VIEW D ENLARGED FOR COAXIAL USE ONLY

<sup>\*</sup> To complete order number, see page 20

Shell Size	F +.000 005	K +.006 000	L Max.	M +.000 005	R (TP)	S +.011 010	T ±.005	Z ±.031	V Thread Class 2A (Plated) UNEF	P Dia. +.001 005	W Max.	G Max.
8	.609	.945	.539	.860	.594	.812	.120	.062	.4375-28	.516	.812	.345
10	.609	.945	.539	.860	.719	.938	.120	.062	.5625-24	.633	.812	.345
12	.609	.945	.539	.860	.812	1.031	.120	.062	.6875-24	.802	.812	.345
14	.609	.945	.539	.860	.906	1.125	.120	.062	.8125-20	.927	.812	.345
16	.609	.945	.539	.860	.969	1.219	.120	.062	.9375-20	1.052	.812	.345
18	.609	.945	.539	.860	1.062	1.312	.120	.062	1.0625-18	1.177	.812	.345
20	.609	.945	.539	.860	1.156	1.438	.120	.062	1.1875-18	1.302	.812	.345
22	.609	.945	.539	.860	1.250	1.562	.120	.062	1.3125-18	1.427	.812	.345
24	.750	1.085	.493	1.000	1.375	1.688	.147	.078	1.4375-18	1.552	.781	.452

All dimensions for reference only.